

Table of Contents

SIMS 2.0

1	Key Highlights	3
2	Country Wise	4
3	ITC Code Wise	5-6
4	Category Wise	7
5	Quality Wise	8
6	Port Wise	9
7	End Use Application Wise	10
8	BIS License Available	11

Background

- Steel Import Monitoring System 2.0 (SIMS 2.0) requires importers to submit advance information in an online portal for import of iron & steel items appearing in Chapter 72 and 73 of ITC (HS), 2017, Schedule – I.
- The information presented in this report is derived from entries in the 'Steel Import
 Monitoring System 2.0' Portal and may not precisely reflect actual import figures.
 To address potential inaccuracies resulting from user input errors, we have
 implemented methods to identify and adjust outliers for reporting purposes. This
 approach aims to enhance the overall accuracy and reliability of the data
 presented.
- Since SIMS involves registrations for future imports, the monthly figures mentioned in the report indicate registrations made in the particular month, not the imports which have happened in that month.
- For reporting purposes, based on ITC codes data has been categorized in 3 broad categories i.e., Semis, Finished Steel and Scrap.
- Figures in MnT refer to imports in Million Tonnes.

Disclaimer

- The report is not for public distribution and has been furnished solely for information and must not be reproduced or redistributed to others.
- No one can use the report as a base for any claim, demand or cause of action and, also no one is responsible for any loss incurred based upon.
- The market opportunities discussed or recommended in this report may not be suitable for all stakeholders and the opinion expressed is the current opinion as of the date appearing on the material only.
- The information in the document has been printed on the basis of information received through SIMS 2.0 registration for steel imports. The authenticity of the data received through SIMS 2.0 has not been verified independently.
- While every effort is made to ensure the accuracy and completeness of information contained, the Ministry of Steel takes no responsibility and assumes no liability for any error/omission or accuracy of the information.
- Recipients of this material should rely on their own judgments and conclusions from relevant sources before making any investment in market opportunities.
- The materials and elements in this report shall not be copied or given to any person or organization without the consent of the Ministry of Steel.
- The Ministry of Steel has not independently verified the data and assumptions used in this analyses. Changes in the underlying data or operating assumptions will clearly impact the analyses and conclusions.

SIMS 2.0 - Key Highlights

(For registrations during September'2024)

2,438

1.133

0.121

0.747

Number of Registrations

Import of Finished Steel (in MnT)

Import of SEMIS (in MnT)

Import of SCRAP (in MnT)

Finished Steel

Top ITC Code

72083940

(Strips Of Flat-Rold Prdcts In Coils Of A Thckns< 3 Mm Hot-Rld Excl.Pickl)
(With 0.114 MnT of Imports)

Top Source

(With 0.326 MnT of Imports)

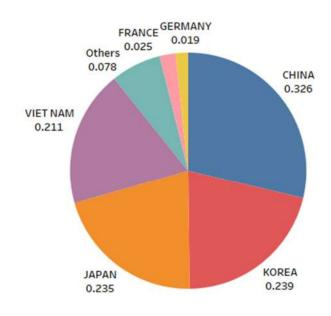
Top Port
MUMBAI SEA

(With 0.515 MnT of Imports)

Country wise

Import of Finished Steel

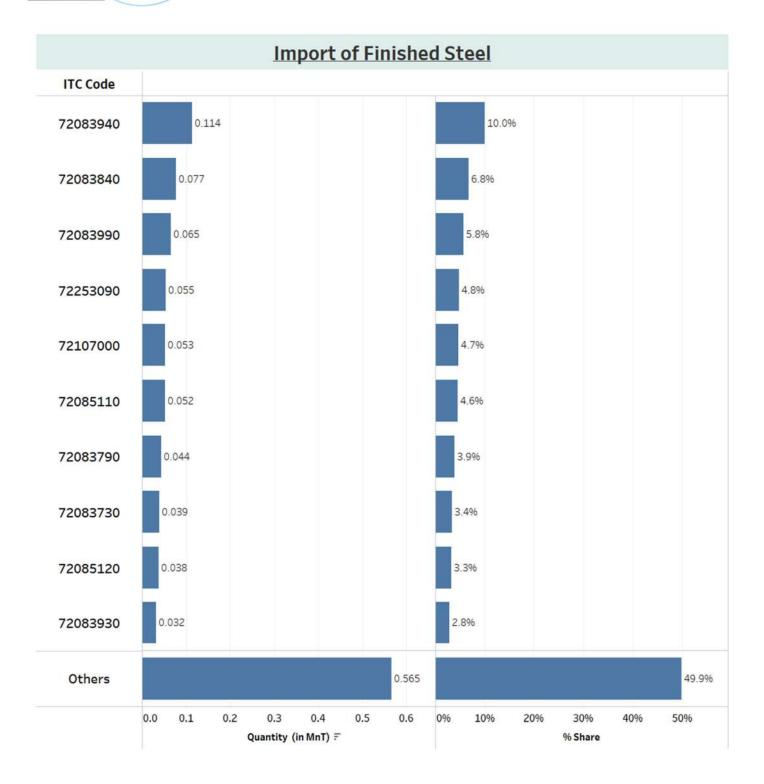
Country Name	Quantity (in MnT) =	% Share
CHINA	0.326	28.7%
KOREA	0.239	21.1%
JAPAN	0.235	20.8%
VIET NAM	0.211	18.7%
FRANCE	0.025	2.2%
GERMANY	0.019	1.7%
THAILAND	0.015	1.4%
INDONESIA	0.014	1.2%
NEPAL	0.011	1.0%
RUSSIAN FEDERATION	0.006	0.5%
Others	0.032	2.8%
Grand Total	1.133	100.0%



3 ITC Code Wise

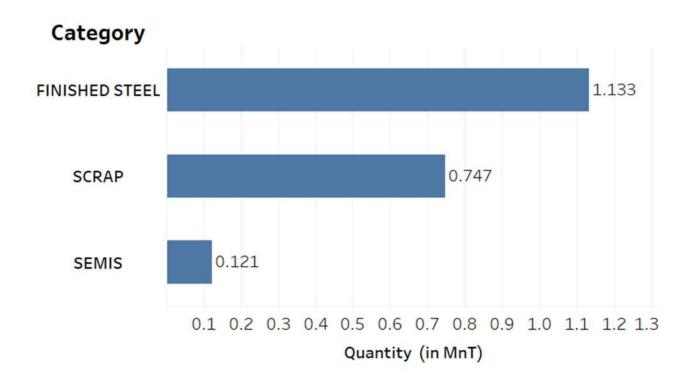
Import of Finished Steel			
ITC Code	Description	Quantity (in MnT)	% Share
72083940	STRIPS OF FLAT-ROLD PRDCTS IN COILS OF A THCKNS< 3 MM HOT-RLD EXCL.PICKL	0.114	10.0%
72083840	STRIPS OF FLAT-ROLD PRDCTS IN COILS OF A THCKNS>=3 BUT< 4.75MM HOT-RLD EXCL.PICKL	0.077	6.8%
72083990	FLAT-ROLLED PRODUCTS: HOT-ROLLED, NOT CLAD, PLATED OR COATED - OF A THICKNESS OF LESS THAN 3 MM	0.065	5.8%
72253090	OTHER HOT-ROLLED PRODUCTS IN COILS	0.055	4.8%
72107000	PRDCTS PAINTD VRNSHD/COATD WTH PLSTCS	0.053	4.7%
72085110	PLATES OF FLAT-ROLD PRDCTS NOT IN COILS OFTHCKNS EXCD 10 MM HOT-RLD PICKLD	0.052	4.6%
72083790	OTHR FLAT-ROLD PRDCTS IN COILS OF A THCKNS>=4.75 BUT< 10MM HOT-RLD EXCL.PICKL	0.044	3.9%
72083730	SHEETS OF FLAT-ROLD PRDCTS IN COILS OF A THCKNS>=4.75 BUT< 10MM HOT-RLD EXCL.PICKL	0.039	3.4%
72085120	Universal plates	0.038	3.3%
72083930	SHEETS OF FLAT-ROLD PRDCTS IN COILS OF A THCKNS< 3 MM HOT-RLD EXCL.PICKL	0.032	2.8%
Others	Others	0.565	49.9%
	Grand Total	1.133	100.0%





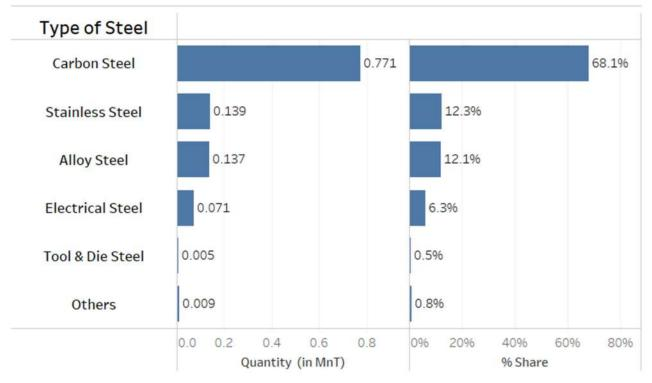
Import of Finished Steel

Category	Quantity (in MnT) =	% Share
FINISHED STEEL	1.133	56.6%
SCRAP	0.747	37.3%
SEMIS	0.121	6.0%
Grand Total	2.000	100.0%



Import of Finished Steel

Type of Steel	Quantity (in MnT)	% Share
Carbon Steel	0.771	68.1%
Stainless Steel	0.139	12.3%
Alloy Steel	0.137	12.1%
Electrical Steel	0.071	6.3%
Tool & Die Steel	0.005	0.5%
Others	0.009	0.8%
Grand Total	1.133	100.0%

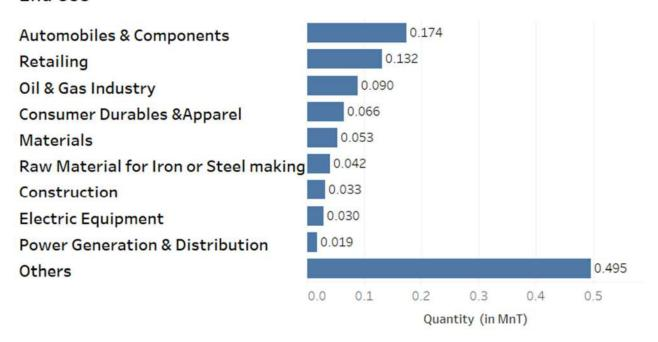


End Use Application Wise

Import of Finished Steel

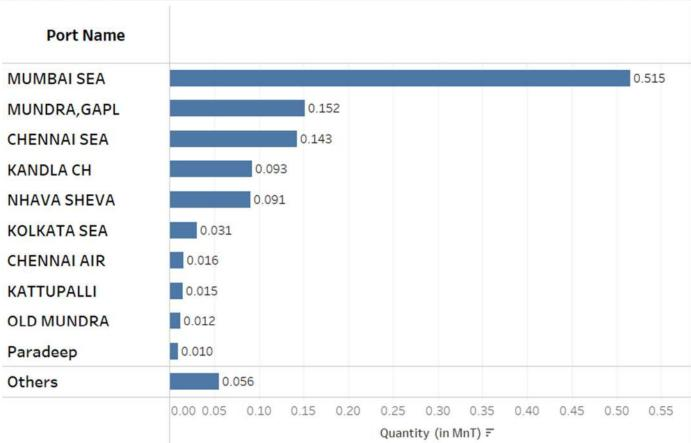
End Use	Quantity (in MnT)	% Share
Automobiles & Components	0.174	15.4%
Retailing	0.132	11.6%
Oil & Gas Industry	0.090	7.9%
Consumer Durables & Apparel	0.066	5.8%
Materials	0.053	4.7%
Raw Material for Iron or Steel making	0.042	3.7%
Construction	0.033	2.9%
Electric Equipment	0.030	2.7%
Power Generation & Distribution	0.019	1.7%
Others	0.495	43.7%
Grand Total	1.133	100.0%

End Use



Import of Finished Steel

Port Name	Quantity (in MnT) =	% Share
MUMBAISEA	0.515	45.5%
MUNDRA, GAPL	0.152	13.4%
CHENNAI SEA	0.143	12.6%
KANDLA CH	0.093	8.2%
NHAVA SHEVA	0.091	8.0%
KOLKATA SEA	0.031	2.7%
CHENNAI AIR	0.016	1.4%
KATTUPALLI	0.015	1.3%
OLD MUNDRA	0.012	1.1%
Paradeep	0.010	0.9%
Others	0.056	4.9%
Grand Total	1.133	100.0%



Import of Finished Steel Leading ITC Codes for Import

